WATTLETREE
- MALVERN-

ENDURING
LUXURY AND
REFINED DESIGN
IN MALVERN



A PRIZED ADDRESS IN ELITE MALVERN

232 Wattletree is an exclusive collection of sophisticated residences set in botanic surrounds that boast exceptional amenity and connectivity. Expansive residences designed by Ewert Leaf Architects achieve an enduring expression of open plan living with contemporary functionality and luxurious finishes, synonymous with the coveted Malvern lifestyle.



"The lobby space exudes a warm and relaxed aesthetic, providing residents with an inviting and homely feel as they enter the building."

WILL LEAF Director, Ewert Leaf



Relax, entertain and enjoy the outdoors.

Ground floor apartments spill out onto expansive courtyards for a seamless connection with the outdoors, inviting private relaxation and shared moments. Enjoy the ambience of a botanical setting featuring bluestone tiling framed by lush garden beds and mature plantings. Cherish the solitude or unwind with friends in an enviable space.





A refined aesthetic with utmost functionality.

A unique combination of flexible functionality and highest quality finish is on show in the kitchen area. Striking marble benchtops and splashbacks impress as integrated Miele appliances and bespoke joinery with abundant storage create a refined aesthetic. The central island bench is the star attraction, illuminated by subtle recessed lighting. Perfect for casual meals or as an entertaining servery.

Sophisticated palette in light-filled space.

Floor to ceiling windows and doors naturally illuminate the generous living area styled with a sophisticated ensemble of high-end materiality and luxe finishes in a choice of light and dark palettes. Living areas flow out to balconies and terraces

for immediate outdoor engagement. Chevron patterned wide oak flooring blends with white walls and customised joinery in a celebration of fresh neutral tones and natural textures perfect for personal accentuation.






Luxe bathrooms with understated elegance.

Pamper yourself in luxurious bathrooms that exude textural beauty and understated elegance. Terrazzo tiling to floor and shower wall is juxtaposed with satin white tiles accented by matt black tapware and fixtures. Bespoke double vanities with marble benchtops feature in most ensuites where a free-standing bath is the ultimate indulgence.





Classic style for ultimate comfort.

Appreciate textural beauty and comfort in expansive bedrooms that bask in natural light from floor to ceiling windows. Grey wool carpets harmonise with soft joinery, including a full height walk-in robe to house all your clothing and accessories with retail precision. Ensuites to master bedrooms complete this classic offering.



AN ASPIRATIONAL LIFESTYLE AWAITS

Enviable Malvern connectivity awaits residents at 232 Wattletree with abundant transport, retail, dining and recreational amenity within easy reach in this prized location.

Aspirational Malvern delivers endless possibilities for the consummate lifestyle.

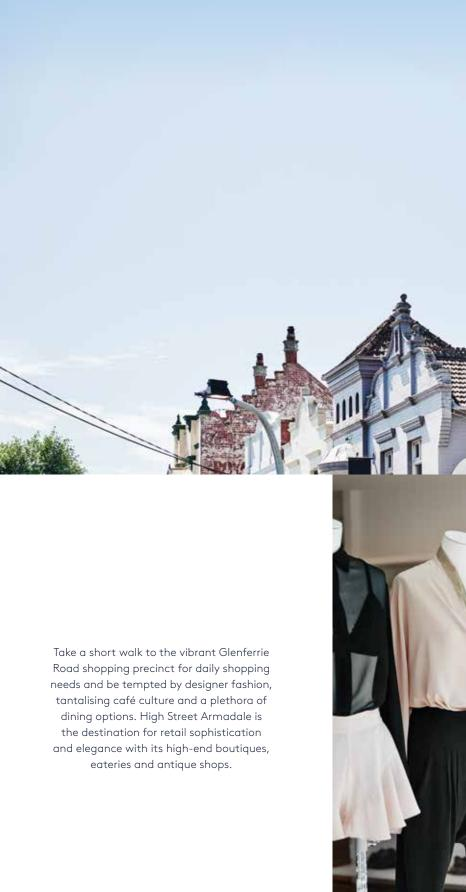
Connecting to the CBD is effortless

via the nearby Monash Freeway or from

Malvern Station, just a 10-minute walk

away. Spoilt for choice, Glenferrie,


High Street and Wattletree trams traverse surrounding suburbs.





Stock your wine cellar at nearby Milton Wine Shop, home to international and local classics.


Malvern is renowned for first-class public and private education including Malvern Primary School, St Joseph's Primary School, De La Salle College and Korowa Anglican Girls' School. The Caulfield Campus of Monash University is a quick 10-minute drive from 232 Wattletree.





Aspirational Malvern delivers endless possibilities for the consummate lifestyle.

Begin the day with a scrumptious breakfast at Moby Café where coffee-making is serious business. Spend time appreciating the exquisite artwork and fabric design at Mondocherry design and homeware gallery.

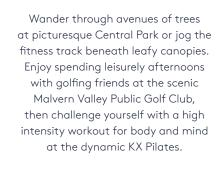


choice wine from Sagra Food & Wine
Store for an Italian lunch experience
that will not disappoint or head to
Distributor Eatery for a hearty
fare that will surprise.

In the evening, settle in at Sagra

Collect an antipasto hamper and a

In the evening, settle in at Sagra Rooftop Bar and take in city views as you sip champagne before enjoying fine dining in the central kitchen.





PROJECT TEAM

Fortis Development Group

Fortis Development Group are a unique property development and investment group comprised of industry-leading professionals.
Fortis are dedicated to creating bespoke and contemporary developments which blend uncompromising quality and functionality for both residents and local communities.

Fortis prides itself on the constant pursuit of innovation and precision whilst the balance of craftsmanship and design result in timeless buildings that are distinctive and sought-after.



Ewert Leaf

Ewert Leaf is a dynamic, multi-disciplinary design firm with experience in all aspects of architecture, interiors, urban design and landscape architecture.

Led by two directors, Toby Ewert and Will Leaf, the firm is distinguished by its creative yet commercial approach to design. The balance between creativity and practicality is carefully managed to create innovative yet pragmatic design solutions which are both contemporary yet enduring.



Marshall White

Marshall White Projects have rapidly become one of Melbourne's leading project marketers of residential developments.

Their unmatched, complete and premium service encompasses everything from site selection and negotiation, product design and development, application of current market research and management of your project through to organising a successful delivery of each and every development.

Marshall White Projects has managed thousands of successful residential apartment sales and has assisted Marshall White Residential to become Australia's largest privately-owned residential sales and marketing agency.



232WATTLETREE.COM.AU